

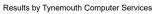


Saturday 2nd April 2011 Official Award Winners



****				Vehicle	Total Time	Dill. Leauei	Overall Pos
	Awards						
28	Elfyn Evans/Andrew Edwards	GBR/GBR	R4	Subaru Impreza N15	01:21:15.40		1
25	David Bogie/Kevin Rae	GBR/GBR	R4	Mitsubishi Evo 0	01:21:33.10	00:00:17.70	2
27	Adam Gould/Sebastian Marshall	GBR/GBR	R4	Subaru Impreza	01:21:59.60	00:00:44.20	3
sR	2						
2	Craig Breen/Gareth Roberts	GBR/IRL	R2	Ford Fiesta R2	01:27:53.10		9
3	Siim Plangi/Marek Sarapuu	GBR/IRL	R2	Renault Twingo R2	01:29:09.60	00:01:16.50	11
4	Mikko Pajunen/Jani Salo	GBR/IRL	R2	Renault Twingo R2	01:29:22.00	00:01:28.90	12
s R	3						
5	Mark Donnelly/Barry Mc Nulty	GBR/IRL	R3	Renault Clio Maxi	01:26:25.30		7
1	Martin McCormack\David Moynihan	GBR/IRL	R3	Citroen DS3	01:26:32.10	00:00:06.80	8
7	Callum Black/Paul Wakely	GBR/IRL	R3	Suzuki Swift S1600	01:29:05.00	00:02:39.70	14
s R	4				-		
28	Elfyn Evans/Andrew Edwards	GBR/GBR	R4	Subaru Impreza N15	01:21:15.40		1
25	David Bogie/Kevin Rae	GBR/GBR	R4	Mitsubishi Evo 0	01:21:33.10	00:00:17.70	2
27	Adam Gould/Sebastian Marshall	GBR/GBR	R4	Subaru Impreza	01:21:59.60	00:00:44.20	3
	25 27 2 3 4 5 1 7 8 8 25 1	Mikko Pajunen/Jani Salo R3 Mark Donnelly/Barry Mc Nulty Martin McCormack\David Moynihan	David Bogie/Kevin Rae Radam Gould/Sebastian Marshall Radam Gobr/IRL Radam Gould/Sebastian Marshall Radam Gobr/IRL Radam Gobr/IRL Radam Gould/Sebastian Marshall Radam Gobr/IRL Radam G	David Bogie/Kevin Rae R4 R4 R4 R4 R4 R4 R8 R4 R8	David Bogie/Kevin Rae GBR/GBR R4 Mitsubishi Evo 0 GBR/GBR R2 Craig Breen/Gareth Roberts Siim Plangi/Marek Sarapuu GBR/IRL GBR/IRL R2 Ford Fiesta R2 GBR/IRL R2 Renault Twingo R2 GBR/IRL R2 Renault Twingo R2 GBR/IRL R3 Renault Twingo R2 GBR/IRL R4 R8 GBR/IRL R5 R8 GBR/IRL R6 R8 GBR/IRL R7 R8 GBR/IRL R8 R8 GBR/IRL R9 R8 GBR/IRL R9 R9 GBR/IRL R9	David Bogie/Kevin Rae GBR/GBR R4 Mitsubishi Evo 0 01:21:33.10 01:21:33.10 01:21:33.10 01:21:33.10 01:21:59.60 01:21:59.60 01:21:33.10 01:21:33.10 01:21:33.10 01:21:33.10 01:21:33.10 01:21:33.10 01:21:33.10 01:21:33.10 01:21:33.10 01:21:33.10 01:21:33.10 01:21:33.10 01:21:33.10 01:21:33.10 01:21:59.60 01:21:59.60 01:21:53.10 01:21:33.10	David Bogie/Kevin Rae GBR/GBR R4 Mitsubishi Evo 0 01:21:33.10 00:00:17.70 027 Adam Gould/Sebastian Marshall GBR/GBR R4 Subaru Impreza 01:21:59.60 00:00:44.20 03:21:59.60 00:00:44.20 04:20:25.30 03:20:33.10 00:00:44.20 04:20:33.30 00:00:44.20 04:20:33.30 00:00:44.20 04:20:33.30 00:00:44.20 04:20:33.30 00:00:44.20 04:20:33.30 00:00:44.20 04:20:33.30 00:00:44.20 04:20:33.30 00:00:44.20 04:20:33.30 00:00:116.50 04:20:33.30 00:01:16.50 04:20:33.30 00:01:16.50 04:20:33.30 00:01:28.90 04:20:33.30 00:01:28.90 05:20:33.30 00:00:01:28.90 05:20:33.30 00:00:00:06.80 05:20:33.30 00:00:00:06.80 05:20:33.30 00:00:00:06.80 05:20:33.30 00:00:00:06.80 05:20:33.30 00:00:00:00:00:00:00:00:00:00:00:00:00:

Issued at 21:45 on 2 April 2011




























Saturday 2nd April 2011 Official Final Classification



Pos	No.	Driver/Co-Driver	Nat.	Class	Class Posn.	Vehicle	Stage Times	Penalties	Total Time	Diff. Leader
1	28	Elfyn Evans/Andrew Edwards	GBR/GBR	R4	1	Subaru Impreza N15	01:21:15.40		01:21:15.40	
2	25	David Bogie/Kevin Rae	GBR/GBR	R4	2	Mitsubishi Evo 0	01:21:33.10		01:21:33.10	00:00:17.70
3	27	Adam Gould/Sebastian Marshall	GBR/GBR	R4	3	Subaru Impreza	01:21:49.60	00:10.00	01:21:59.60	00:00:44.20
4	30	Jonathan Greer/Dai Roberts	GBR/GBR	R4	4	Skoda Fabia S2000	01:22:20.10		01:22:20.10	00:01:04.70
5	29	Jason Tauber Pritchard/Robbie Durant	GBR/GBR	R4	5	Subaru Impreza	01:22:29.90		01:22:29.90	00:01:14.50
6	35	Tom Clark/Alistair Wyllie	GBR/IRL	R4	6	Subaru Impreza	01:25:56.40		01:25:56.40	00:04:41.00
7	5	Mark Donnelly/Barry Mc Nulty	GBR/IRL	R3	1	Renault Clio Maxi	01:26:25.30		01:26:25.30	00:05:09.90
8	1	Martin McCormack/David Moynihan	GBR/IRL	R3	2	Citroen DS3	01:26:32.10		01:26:32.10	00:05:16.70
9	2	Craig Breen/Gareth Roberts	IRL/GBR	R2	1	Ford Fiesta R2	01:27:53.10		01:27:53.10	00:06:37.70
10	7	Callum Black/Paul Wakely	GBR/GBR	R3	3	Suzuki Swift S1600	01:29:05.00		01:29:05.00	00:07:49.60
11	3	Siim Plangi/Marek Sarapuu	EST/EST	R2	2	Renault Twingo R2	01:29:09.60		01:29:09.60	00:07:54.20
12	4	Mikko Pajunen/Jani Salo	FIN/FIN	R2	3	Renault Twingo R2	01:29:12.00	00:10.00	01:29:22.00	00:08:06.60
13	8	Jussi Kumpumaki/Peter Flythstrom	FIN/FIN	R2	4	Ford Fiesta R2	01:29:57.10		01:29:57.10	00:08:41.70
14	36	Wug Utting/Max Utting	GBR/GBR	R4	7	Subaru Impreza N12b	01:30:38.60		01:30:38.60	00:09:23.20
15	16	Osian Pryce/lestyn Williams	GBR/GBR	R2	5	Ford Fiesta ST	01:32:09.90		01:32:09.90	00:10:54.50
16	14	Nick Cristofaro/Rob Fagg	GBR/GBR	R2	6	Ford Fiesta ST	01:32:26.00		01:32:26.00	00:11:10.60
17	17	Daniel O'Brien/James O'Brien	GBR/GBR	R2	7	Ford Fiesta R2	01:38:49.00		01:38:49.00	00:17:33.60
18	20	Louise Cook/Stefan Davis	GBR/GBR	R2	8	Ford Fiesta	01:39:05.80		01:39:05.80	00:17:50.40





























Saturday 2nd April 2011 Official Results by Competition Number



No.	Pos	Entrant/Team/Sponsor Driver/Co-Driver	Nat.	Class	Class Posn.	Vehicle	Stage Times	Penalties	Total Time	Diff. Leader
1	8	Martin McCormack/David Moynihan	GBR/IRL	R3	2	Citroen DS3	01:26:32.10		01:26:32.10	00:05:16.70
2	9	M-Sport/Kel-Tech EngineeringCraig Breen/Gareth Roberts	IRL/GBR	R2	1	Ford Fiesta R2	01:27:53.10		01:27:53.10	00:06:37.70
3	11	Autosport Technology Siim Plangi/Marek Sarapuu	EST/EST	R2	2	Renault Twingo R2	01:29:09.60		01:29:09.60	00:07:54.20
4	12	Autosport Technology Mikko Pajunen/Jani Salo	FIN/FIN	R2	3	Renault Twingo R2	01:29:12.00	00:10.00	01:29:22.00	00:08:06.60
5	7	Mark Donnelly/Barry Mc Nulty	GBR/IRL	R3	1	Renault Clio Maxi	01:26:25.30		01:26:25.30	00:05:09.90
6		M-Sport/Rally Team Scotland John MacCrone/Stuart Loudon	GBR/GBR	R2		Ford Fiesta R2	Driveshaft bef	ore SS4		
7	10	586 Sports/Millers Oils, Brian James Trailers, Speedline Callum Black/Paul Wakely	GBR/GBR	R3	3	Suzuki Swift S1600	01:29:05.00		01:29:05.00	00:07:49.60
8	13	Vanula Motorsport Jussi Kumpumaki/Peter Flythstrom	FIN/FIN	R2	4	Ford Fiesta R2	01:29:57.10		01:29:57.10	00:08:41.70
10		Molly Taylor/Rebecca Smart	AUS/AUS	R2		Ford Fiesta	Mechanical - S	SS3		
12		John Boyd/Chris Williamson	GBR/GBR	R2		Ford Fiesta R2	Stopped - SS	3 .		
14	16	TEG Sport/Pirelli, Millers Oils, Genpower UK, Autoglym, EKM Nick Cristofaro/Rob Fagg	GBR/GBR	R2	6	Ford Fiesta ST	01:32:26.00		01:32:26.00	00:11:10.60
15		PRH Construction Desi Henry/John Rowan	GBR/IRL	R2		Citroen C2 Max	Dropped valve	e - TC4d		
16	15	G&M Pryce Adeiladwyr CYF, Osian Pryce/lestyn Williams	GBR/GBR	R2	5	Ford Fiesta ST	01:32:09.90		01:32:09.90	00:10:54.50
17	17	William Plant Hire Daniel O'Brien/James O'Brien	GBR/GBR	R2	7	Ford Fiesta R2	01:38:49.00		01:38:49.00	00:17:33.60
18		Alex Laffey/Chris Williams	GBR/GBR	R2		Ford Fiesta	Rolled - SS5	'	ı	l.
19		Isg Pearce Kit Leigh/Tim Leigh	GBR/GBR	R2		Ford Fiesta R2	Retired			
20	18	Louise Cook/Stefan Davis	GBR/GBR	R2	8	Ford Fiesta	01:39:05.80		01:39:05.80	00:17:50.40
21		Border Caravans Peter Taylor/Andrew Roughead	GBR/GBR	R2		Ford Fiesta R2	Broken shaft -	· SS3	ı	
25	2	Oakbank Services, Miller Oils David Bogie/Kevin Rae	GBR/GBR	R4	2	Mitsubishi Evo 0	01:21:33.10		01:21:33.10	00:00:17.70
26		JR Motorsport/Trefeddian Hotel Tom Cave/Craig Parry	GBR/GBR	R4		Mitsubishi Lancer Evo10 XRS	Went off - SS1	' ' .	'	
27	3	MOT2U / TheToolboxShop.com Adam Gould/Sebastian Marshall	GBR/GBR	R4	3	Subaru Impreza	01:21:49.60	00:10.00	01:21:59.60	00:00:44.20
28	1	Pirelli TEG Sport Elfyn Evans/Andrew Edwards	GBR/GBR	R4	1	Subaru Impreza N15	01:21:15.40		01:21:15.40	
29	5	North Road Garage Jason Tauber Pritchard/Robbie Durant	GBR/GBR	R4	5	Subaru Impreza	01:22:29.90		01:22:29.90	00:01:14.50
30	4	Jonathan Greer/Dai Roberts	GBR/GBR	R4	4	Skoda Fabia S2000	01:22:20.10		01:22:20.10	00:01:04.70
31		Barry Motorsport Daniel Barry/Gordon Noble	IRL/IRL	R4		Mitsubishi Evo9	Mechanical be	efore SS3		
32		Atech Seats Stuart Jones/Andy Bull	GBR/GBR	R4		MG S2000 Sport	Broken manifo	old melted TF	PS	
33		JTS Construction & Crane Hire Euan Thorburn/Paul Beaton	GBR/GBR	R4		Mitsubishi Evo 9	Suspension d	amage - SS1	l ,	
35	6	Labcraft Tom Clark/Alistair Wyllie	GBR/IRL	R4	6	Subaru Impreza	01:25:56.40		01:25:56.40	00:04:41.00
36	14	Utting Estates Ltd. & Racepaint.com Wug Utting/Max Utting	GBR/GBR	R4	7	Subaru Impreza N12b	01:30:38.60		01:30:38.60	00:09:23.20

Issued at 21:45 on 2 April 2011

Results by Tynemouth Computer Services

























Saturday 2nd April 2011 Official Stage Times



No.	Driver	Nat.	Class	SS1			SS4			SS8	SS9	SS10	SS11	Penalties
				Llangywer	Penllyn	Dyfnant	Woodyard	Gartheiniog 1	Dyfi Main 1	Big Ray 1	Gartheiniog 2	Dyfi Main 2	Big Ray 2	
1	Martin McCormack	GBR	R3	05:06.20		09:38.50	1	1	15:41.80	10:08.50	I			
2	Craig Breen	IRL	R2	05:15.50		09:41.60		1	15:57.70	10:14.70				
3	Siim Plangi	EST	R2	05:18.60	08:50.80	09:51.90	01:17.90	16:08.80	16:08.80	10:21.70	05:33.80	10:14.00	05:31.90	1
4	Mikko Pajunen	FIN	R2	05:08.30	09:01.70	09:47.90	01:18.50	16:08.00	16:08.00	10:44.10	05:35.00	10:10.80	05:28.80	00:10.00
5	Mark Donnelly	GBR	R3	05:16.20	08:37.80	09:40.10	01:17.00	15:37.30	15:37.30	10:04.80	05:22.80	09:56.80	05:14.70	
6	John MacCrone	GBR	R2	05:11.50	08:45.00		Driveshaft befo							
7	Callum Black	GBR	R3	05:16.50	08:55.10	09:54.90		16:04.50	16:04.50	10:27.70	05:30.90	10:12.90	05:27.60	
8	Jussi Kumpumaki	FIN	R2	05:15.70	08:52.00	09:49.40	01:20.20	16:22.70	16:22.70	10:34.40	05:38.30	10:23.40	05:33.60	
10	Molly Taylor	AUS	R2	05:28.20	09:05.90	Mechanical - S	S3							
12	John Boyd	GBR	R2	05:28.00	09:05.70	10:01.80	01:19.40	16:34.30	16:34.30	10:41.60	05:38.10	Stopped - SS8		
14	Nick Cristofaro	GBR	R2	05:25.60	09:14.20	10:12.30	01:19.30	16:44.20	16:44.20	10:35.80	05:44.00	10:39.20	05:57.30	
15	Desi Henry	GBR	R2	06:54.90	10:35.10	11:30.80	01:32.20	Dropped valve	-TC4d					
16	Osian Pryce	GBR	R2	05:28.70	09:08.30	10:04.40	01:18.80	16:43.70	16:43.70	10:39.30	05:42.70	10:30.60	05:51.10	
17	Daniel O'Brien	GBR	R2	05:57.30	09:57.50	10:49.60	01:25.10	18:00.90	18:00.90	11:17.10	05:59.90	11:19.00	06:05.40	
18	Alex Laffey	GBR	R2	05:46.00	09:52.00	10:43.30	01:24.70	Rolled - SS5						
19	Kit Leigh	GBR	R2	05:42.20	17:27.40	10:48.30	01:26.70	17:25.10	17:25.10	Retired				
20	Louise Cook	GBR	R2	05:49.60	09:53.10	10:44.60	01:24.20	18:18.50	18:18.50	12:08.90	06:03.00	11:10.70	05:53.70	
21	Peter Taylor	GBR	R2	05:21.00	08:55.60	Broken shaft - S	SS3							
25	David Bogie	GBR	R4	04:55.70	08:12.00	09:00.30	01:10.80	14:47.60	14:47.60	09:26.50	05:04.90	09:13.50	04:59.00	
26	Tom Cave	GBR	R4	Went off - SS1										
27	Adam Gould	GBR	R4	04:51.00	08:03.70	08:59.30	01:10.70	14:56.60	14:56.60	09:34.90	05:07.00	09:20.50	05:10.50	00:10.00
28	Elfyn Evans	GBR	R4	04:54.10	08:03.20	09:01.00	01:10.50	14:36.40	14:36.40	09:25.10	05:04.10	09:23.00	05:02.70	
29	Jason Tauber Pritchard	GBR	R4	05:12.90	08:22.50	09:05.60	01:11.30	14:56.80	14:56.80	09:28.30	05:06.10	09:21.20	05:03.80	
30	Jonathan Greer	GBR	R4	05:03.40	08:12.80	09:01.80	01:11.10	14:57.70	14:57.70	09:33.60	05:07.20	09:23.40	05:05.10	
31	Daniel Barry	IRL	R4	05:02.30	08:33.70	Mechanical bet	ore SS3							
32	Stuart Jones	GBR	R4	05:07.30	08:17.80	09:08.20	01:10.20	Broken manifol	d melted TPS					
33	Euan Thorbum	GBR	R4	05:28.70	08:59.50	09:35.50	01:16.90	Suspension dan	nage - SS1					
35	Tom Clark	GBR	R4	05:06.00	08:54.60	09:27.00	01:11.20	15:37.70	15:37.70	10:00.10	05:20.20	09:43.90	05:17.30	
36	Wug Utting	GBR	R4	05:13.40	08:38.70	09:30.40	01:13.10	19:36.80	19:36.80	09:57.10	05:23.20	10:02.60	05:25.50	

Issued at 21:45 on 2 April 2011

Results by Tynemouth Computer Services





















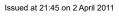





Saturday 2nd April 2011 Official Class Results



Pos	No.	Driver/Co-Driver	Nat.	Class	Class Posn.	Vehicle	Stage Times	Penalties	Total Time	Diff. Leader
Class R	2									
9	2	Craig Breen/Gareth Roberts	IRL/GBR	R2	1	Ford Fiesta R2	01:27:53.10		01:27:53.10	00:06:37.70
11	3	Siim Plangi/Marek Sarapuu	EST/EST	R2	2	Renault Twingo R2	01:29:09.60		01:29:09.60	00:07:54.20
12	4	Mikko Pajunen/Jani Salo	FIN/FIN	R2	3	Renault Twingo R2	01:29:12.00	00:10.00	01:29:22.00	00:08:06.60
13	8	Jussi Kumpumaki/Peter Flythstrom	FIN/FIN	R2	4	Ford Fiesta R2	01:29:57.10		01:29:57.10	00:08:41.70
15	16	Osian Pryce/lestyn Williams	GBR/GBR	R2	5	Ford Fiesta ST	01:32:09.90		01:32:09.90	00:10:54.50
16	14	Nick Cristofaro/Rob Fagg	GBR/GBR	R2	6	Ford Fiesta ST	01:32:26.00		01:32:26.00	00:11:10.60
17	17	Daniel O'Brien/James O'Brien	GBR/GBR	R2	7	Ford Fiesta R2	01:38:49.00		01:38:49.00	00:17:33.60
18	20	Louise Cook/Stefan Davis	GBR/GBR	R2	8	Ford Fiesta	01:39:05.80		01:39:05.80	00:17:50.40
Class R	3									
7	5	Mark Donnelly/Barry Mc Nulty	GBR/IRL	R3	1	Renault Clio Maxi	01:26:25.30		01:26:25.30	00:05:09.90
8	1	Martin McCormack/David Moynihan	GBR/IRL	R3	2	Citroen DS3	01:26:32.10		01:26:32.10	00:05:16.70
10	7	Callum Black/Paul Wakely	GBR/GBR	R3	3	Suzuki Swift S1600	01:29:05.00		01:29:05.00	00:07:49.60
Class R	4									
1	28	Elfyn Evans/Andrew Edwards	GBR/GBR	R4	1	Subaru Impreza N15	01:21:15.40		01:21:15.40	
2	25	David Bogie/Kevin Rae	GBR/GBR	R4	2	Mitsubishi Evo 0	01:21:33.10		01:21:33.10	00:00:17.70
3	27	Adam Gould/Sebastian Marshall	GBR/GBR	R4	3	Subaru Impreza	01:21:49.60	00:10.00	01:21:59.60	00:00:44.20
4	30	Jonathan Greer/Dai Roberts	GBR/GBR	R4	4	Skoda Fabia S2000	01:22:20.10		01:22:20.10	00:01:04.70
5	29	Jason Tauber Pritchard/Robbie Durant	GBR/GBR	R4	5	Subaru Impreza	01:22:29.90		01:22:29.90	00:01:14.50
6	35	Tom Clark/Alistair Wyllie	GBR/IRL	R4	6	Subaru Impreza	01:25:56.40		01:25:56.40	00:04:41.00
14	36	Wug Utting/Max Utting	GBR/GBR	R4	7	Subaru Impreza N12b	01:30:38.60		01:30:38.60	00:09:23.20
1										























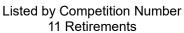






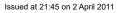
Saturday 2nd April 2011

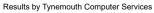
Official Retirements





No.	Driver/Co-Driver	Nat.	Class	Vehicle	Stage	Reason
6	John MacCrone/Stuart Loudon	GBR/GBR	R2	Ford Fiesta R2	3	Driveshaft before SS4
10	Molly Taylor/Rebecca Smart	AUS/AUS	R2	Ford Fiesta	3	Mechanical - SS3
12	John Boyd/Chris Williamson	GBR/GBR	R2	Ford Fiesta R2	8	Stopped - SS8
15	Desi Henry/John Rowan	GBR/IRL	R2	Citroen C2 Max	5	Dropped valve - TC4d
18	Alex Laffey/Chris Williams	GBR/GBR	R2	Ford Fiesta	5	Rolled - SS5
19	Kit Leigh/Tim Leigh	GBR/GBR	R2	Ford Fiesta R2	8	Retired
21	Peter Taylor/Andrew Roughead	GBR/GBR	R2	Ford Fiesta R2	3	Broken shaft - SS3
26	Tom Cave/Craig Parry	GBR/GBR	R4	Mitsubishi Lancer Evo10 XRS	1	Went off - SS1
31	Daniel Barry/Gordon Noble	IRL/IRL	R4	Mitsubishi Mitsubishi Evo9	3	Mechanical before SS3
32	Stuart Jones/Andy Bull	GBR/GBR	R4	MG S2000 Sport	5	Broken manifold melted TPS
33	Euan Thorburn/Paul Beaton	GBR/GBR	R4	Mitsubishi Evo 9	1	Suspension damage - SS1



























Saturday 2nd April 2011



Final Award Winners

Pos.	No.	Co-driver	Class	Vehicle	Total Time	Diff. Leader	Overall Pos
Award	– Cate	gory 1 Vehicles					
1	206	lan Beveridge/Peter Joy	B4	Volvo PV544	00:58:26.8		1
Award	- Cate	gory 2 Vehicles					
1	226	David Stokes/Guy Weaver	C5	Ford Escort RS1600	00:59:15.9		1
Award	- Cate	gory 3 Vehicles					
1	221	Nick Elliott/Chris Brooks	D5	Ford Escort	00:49:00.4		1
Class E	B1						
1	209	Geoff Taylor/Steve Greenhill	B1	Sunbeam Imp Sport	00:49:00.4	00:02:15.8	5
Class E	 B4				•		
1	206	lan Beveridge/Peter Joy	B4	Volvo PV544	00:56:59.2		1
		, , , ,		-			
Class E			T	<u> </u>	T		_
1	203	Rikki Proffitt/John Stanger-Leathes	B5	Porsche 911	00:57:25.0	00:00:30.3	2
Class (C2						
1	264	Rex Ireland	C2	Ford Escort	00:56:04.6	00:05:16.3	13
Class (С3						
1	252	Dick Slaughter	C3	Ford Escort	00:53:49.7	00:03:01.6	5
Class (C4						
1		Keith McIvor	C4	Porsche 911	00:55:30.7	00:04:43.8	10
Class (C5		•				
1		David Stokes	C5	Ford Escort RS1600	00:50:56.4		1
Class [D3						
1	277	Guy Anderson	D3	Talbot Sunbeam ti	00:54:45.6	00:07:10.5	22
Class D	•						
		Stuart Clarke	D4	Ford Escort RS2000	00:51:54.2	00:04:12.9	9
Class [D5						
	241	Steve Magson	D5	Opel Ascona 400	00:51:52.8	00:04:10.4	8



Saturday 2nd April 2011 Final Category Results



Pos	No.	Driver/Co-Driver	Class	Class	Vehicle	Stag	Road	Total	Diff.
				Pos		Times	Penalty	Time	Leader
Catego	ry 1				!			·	
1	206	lan Beveridge/Peter Joy	В4	1	Volvo PV544	00:56:59.2		00:56:59.2	
2	203	Rikki Proffitt/John Stanger-Leathes	B5	1	Porsche 911	00:57:25.0		00:57:25.0	00:00:25.8
3	201	Dessie Nutt/Geraldine Mcbride	B5	2	Porsche 911	00:58:01.6		00:58:01.6	00:01:02.4
4	207	Derek Boyd/Roisin Boyd	B5	3	Porsche 911	00:58:17.5		00:58:17.5	00:01:18.3
5	209	Geoff Taylor/Steve Greenhill	B1	1	Sunbeam Imp Sport	00:59:15.9		00:59:15.9	00:02:16.7
6	208	Edmund Peel/Janet Craine	B5	4	Porsche 911	01:00:04.3		01:00:04.3	00:03:05.1
Catego	ry 2								
1	226	David Stokes/Guy Weaver	C5	1	Ford Escort RS1600	00:50:56.4		00:50:56.4	
2	228	Stefaan Stouf/Joris Erard	C5	2	Ford Escort RS1600	00:51:02.7		00:51:02.7	00:00:06.3
3	232	Chris Browne/Liz Jordan	C5	3	Ford Escort Rs1600	00:52:25.1		00:52:25.1	00:01:28.7
4	239	Steve Perez/Paul Spooner	C5	4	Lancia Stratos	00:53:27.3		00:53:27.3	00:02:30.9
5	252	Dick Slaughter/Geoff Dearing	C3	1	Ford Escort	00:53:49.7		00:53:49.7	00:02:53.3
6	272	Terry Nowlan/Ben Giles	C5	5	Ford Escort	00:54:28.5		00:54:28.5	00:03:32.1
7	244	Andrew Siddall/Carl Williamson	C3	2	Ford Escort	00:54:42.0		00:54:42.0	00:03:45.6
8	286	Mark Holmes/Tony Lindsay	C3	3	Ford Escort	00:54:50.3		00:54:50.3	00:03:53.9
9	270	James Young/David Young	C3	4	Ford Escort	00:54:58.9		00:54:58.9	00:04:02.5
10	247	Keith McIvor/David Burns	C4	1	Porsche 911	00:55:30.7		00:55:30.7	00:04:34.3
11	266	Jeremy Wells/Ken Bowman	C5	6	Ford Escort Mk1	00:55:50.1		00:55:50.1	00:04:53.7
12	284	Chris Nixon/Iwan Jones	C5	7	Ford Escort Mk1	00:55:57.5		00:55:57.5	00:05:01.1
13	264	Rex Ireland/Adrian Scadding	C2	1	Ford Escort	00:56:04.6		00:56:04.6	00:05:08.2
14	260	Peter Egerton/Howard Pridmore	C3	5	Ford Escort	00:56:05.0		00:56:05.0	00:05:08.6
15	275	Peter McDowell/lan Orford	C4	2	Porsche 911 RS	00:57:10.7		00:57:10.7	00:06:14.3
16	263	David Kirby/Ben Friend	C2	2	Ford Escort Mk1	00:57:32.8		00:57:32.8	00:06:36.4
17	282	Terence Cree/Richard Shores	C3	6	Bmw 2002 TII	00:57:46.3		00:57:46.3	00:06:49.9
18	273	Ian Drummond/Yvonne Coppin	C3	7	Ford Escort RS2000	00:58:00.9		00:58:00.9	00:07:04.5
19	274	Richard Egger/Pat Egger	C3	8	Ford Escort	00:58:53.9		00:58:53.9	00:07:57.5
Catego	ry 3								
1	221	Nick Elliott/Chris Brooks	D5	1	Ford Escort	00:47:41.8		00:47:41.8	
2	222	Julian Reynolds/lan Oakey	D5	2	Ford Escort RS1800	00:48:04.1		00:48:04.1	00:00:22.3
3	225	Will Onions/Dave Williams	D5	3	Ford Escort RS	00:49:22.6		00:49:22.6	00:01:40.8
4	229	Tim Pearcey/Neil Shanks	D5	4	Ford Escort RS1800	00:50:26.6		00:50:26.6	00:02:44.8
5	231	Alan Walker/Jez Rogers	D5	5	Ford Escort RS1800	00:50:54.8		00:50:54.8	00:03:13.0
6	280	Tomas Davies/Eurig Davies	D5	6	Ford Escort	00:51:48.9		00:51:48.9	00:04:07.1
7	240	Richard Lane/Frank Richer	D5	7	FORD ESCORT	00:51:49.9		00:51:49.9	00:04:08.1
8	241	Steve Magson/Geoff Atkinson	D4	1	Opel Ascona 400	00:51:52.8		00:51:52.8	00:04:11.0
9	234	Simon Tysoe/Cliffy Simmons	D5	8	Ford Escort RS2000	00:51:53.6		00:51:53.6	00:04:11.8
10	237	Stuart Clarke/Andy Ballantyne	D3	1	Ford Escort RS1800	00:51:54.2		00:51:54.2	00:04:12.4
11	233	Gareth Lloyd/Ryland James	D5	9	Ford Escort RS1800	00:52:08.9		00:52:08.9	00:04:27.1
12	238	Phil Squires/Mick Squires	D5	10	Opel Ascona	00:52:13.8		00:52:13.8	00:04:32.0
13	230	Phil Collins/Bryan Thomas	D4	2	Ford Escort	00:52:23.0		00:52:23.0	00:04:41.2
14	251	Simon Crook/Alister Crook	D5	11	Ford Escort	00:52:32.0		00:52:32.0	00:04:50.2
15	250	Simon Webster/Pete Cotton	D5	12	Ford Escort	00:52:54.4		00:52:54.4	00:05:12.6
16	223	Francois Delecour/James Bocognano	D4	3	Porsche 911	00:52:14.5	00:01:00.0	00:53:14.5	00:05:32.7
17	254	David Lloyd Roberts/Dei Jones	D3	2	Ford Escort Mk2	00:53:30.0		00:53:30.0	00:05:48.2
		James Slaughter/Phil Peak	D5	13	Ford Escort Mk2	00:53:47.4		00:53:47.4	00:06:05.6



Saturday 2nd April 2011 Final Category Results



19	236	Guy Woodcock/Hu Kent	D3	3	Ford RS2000	00:54:01.2	00:54:01.2	00:06:19.4
20	242	James Potter/Bob Duck	D5	14	Ford Escort	00:54:13.0	00:54:13.0	00:06:31.2
21	258	Mark Bentley/Edward Bentley	D5	15	Ford Escort Mk2	00:54:36.7	00:54:36.7	00:06:54.9
22	277	Guy Anderson/Kim Baker	D2	1	Talbot Sunbeam ti	00:54:45.6	00:54:45.6	00:07:03.8
23	255	John Worthing/John Cadwallader	D3	4	Ford Escort MKII	00:54:51.8	00:54:51.8	00:07:10.0
24	253	Shawn Rayner/Declan Dear	D3	5	Ford Escort RS2000	00:54:55.3	00:54:55.3	00:07:13.5
25	271	Nick Painter/Will Rogers	D3	6	Ford Escort	00:55:28.9	00:55:28.9	00:07:47.1
26	268	Chris Shooter/Bev LeGood	D3	7	Ford Escort	00:55:38.8	00:55:38.8	00:07:57.0
27	248	John Lloyd/Adrian Cavenagh	D4	4	Porsche 911	00:55:57.6	00:55:57.6	00:08:15.8
28	267	Polly Patti/Chris Dewsnap	D3	8	Ford Escort	00:56:09.6	00:56:09.6	00:08:27.8
29	249	Andrew Barnes/Guy Simmons	D4	5	Porsche 911	00:56:18.7	00:56:18.7	00:08:36.9
30	269	Martin Downey/Noel Downey	D5	16	Ford Escort	00:56:55.4	00:56:55.4	00:09:13.6
31	283	Arwel Lloyd Jones/Gary Edgington	D5	17	Ford Escort	00:57:21.4	00:57:21.4	00:09:39.6
32	235	Roger Kilty/Lynette Banks	D5	18	Ford Escort	00:57:28.1	00:57:28.1	00:09:46.3



Saturday 2nd April 2011 Final Results in Competition Number Order



	Pos	Driver/Co-Driver	Class	Class	Vehicle	Stag	Road	Total	Diff.
				Pos		Times	Penalty	Time	Leader
		Demon Tweeks							
201	3	Dessie Nutt/Geraldine Mcbride	B5	2	Porsche 911	00:58:01.6		00:58:01.6	00:01:02.4
202		Simon Wallis/Graham Wride	B4		Ford Lotus Cortina	Rolled at SS11	I flying finish		
203	2	Rikki Proffitt/John Stanger-Leathes	B5	1	Porsche 911	00:57:25.0		00:57:25.0	00:00:25.8
204		Graham Waite/Gill Cotton	B4		Volvo Amazon	No brakes afte	er SS11		
205		Paul Mankin/Peter Scott	B4		Ford Lotus Cortina	Engine probler	m - SS6		
206	1	Ian Beveridge/Peter Joy	B4	1	Volvo PV544	00:56:59.2		00:56:59.2	
207	4	Chester Porsche Centre Derek Boyd/Roisin Boyd	B5	3	Porsche 911	00:58:17.5		00:58:17.5	00:01:18.3
208	6	Tuthill Porsche Edmund Peel/Janet Craine	B5	4	Porsche 911	01:00:04.3		01:00:04.3	00:03:05.1
209	5	Geoff Taylor/Steve Greenhill	B1	1	Sunbeam Imp Sport	00:59:15.9		00:59:15.9	00:03:03:1
209	_	Kellands Plant Sales	В	'	Sumbeam imp Sport	00.59.15.9		00.59.15.9	00.02.10.7
221	1	Nick Elliott/Chris Brooks Reynolds Fencing	D5	1	Ford Escort	00:47:41.8		00:47:41.8	
222		Julian Reynolds/Ian Oakey Francis Tuthill Ltd	D5	2	Ford Escort RS1800	00:48:04.1		00:48:04.1	00:00:22.3
223		Francois Delecour/James Bocognano Historic Rally Preparations	D4	3	Porsche 911	00:52:14.5	00:01:00.0	00:53:14.5	00:05:32.7
224		Paul Griffiths/Paul Williams	D5		Ford Escort RS1800	Damaged Half	Shaft SS3		
225	3	Will Onions/Dave Williams	D5	3	Ford Escort RS	00:49:22.6		00:49:22.6	00:01:40.8
226		Ashmores Press Brake Tooling Ltd David Stokes/Guy Weaver	C5	1	Ford Escort RS1600	00:50:56.4		00:50:56.4	
		blacko recovery services,dig it plant							
227		hire Rupert Lomax/David Alcock DCC Motorsport	C5		Ford Escort	Went off - OTI		ı	
228	2	Stefaan Stouf/Joris Erard Willowgreen Homes	C5	2	Ford Escort RS1600	00:51:02.7		00:51:02.7	00:00:06.3
229	4	Tim Pearcey/Neil Shanks	D5	4	Ford Escort RS1800	00:50:26.6		00:50:26.6	00:02:44.8
230	13	Phil Collins/Bryan Thomas	D4	2	Ford Escort	00:52:23.0		00:52:23.0	00:04:41.2
231	5	Walker Castings Alan Walker/Jez Rogers	D5	5	Ford Escort RS1800	00:50:54.8		00:50:54.8	00:03:13.0
		Chris Browne Builders							
232		Chris Browne/Liz Jordan West Wales Rally Spares	C5	3	Ford Escort Rs1600	00:52:25.1		00:52:25.1	00:01:28.7
233	11	Gareth Lloyd/Ryland James	D5	9	Ford Escort RS1800	00:52:08.9		00:52:08.9	00:04:27.1
234	9	Simon Tysoe/Cliffy Simmons	D5	8	Ford Escort RS2000	00:51:53.6		00:51:53.6	00:04:11.8
		Hanline Associates							
235		Roger Kilty/Lynette Banks Autosessive.com/ Kumho Tyres/ Peter Lloyd Rallying	D5	18	Ford Escort	00:57:28.1		00:57:28.1	00:09:46.3
236	19	Guy Woodcock/Hu Kent C C Groundworks	D3	3	Ford RS2000	00:54:01.2		00:54:01.2	00:06:19.4
237	10	Stuart Clarke/Andy Ballantyne	D3	1	Ford Escort RS1800	00:51:54.2		00:51:54.2	00:04:12.4
238	12	Rally and Competition Equipment Phil Squires/Mick Squires	D5	10	Opel Ascona	00:52:13.8		00:52:13.8	00:04:32.0
239	4	Kick Energy Drink Steve Perez/Paul Spooner	C5						
240		Allglass Anglia Ltd Richard Lane/Frank Richer	D5	7	Ford Escort	00:51:49.9		00:51:49.9	00:04:08.1
241	8	Sm Autocare Ltd Steve Magson/Geoff Atkinson Ton Hire	D4	1	Opel Ascona 400	00:51:52.8		00:51:52.8	00:04:11.0
242	20	James Potter/Bob Duck	D5	14	Ford Escort	00:54:13.0		00:54:13.0	00:06:31.2
243		Tim Jones/Don James	C3	l	Ford Escort Mk1	Engine SS5			



Saturday 2nd April 2011 Final Results in Competition Number Order



244	7	Siddall & Hilton Products Ltd Andrew Siddall/Carl Williamson	C3	2	Ford Escort	00:54:42.0	00:54:42.0	00:03:45.
	•	Rallyextreme		_				
245		Nick Woodman/Simon Mills	D5		Ford Escort Mk2	Fuel SS5		
246	18	James Slaughter/Phil Peak	D5	13	Ford Escort Mk2	00:53:47.4	00:53:47.4	00:06:05.
247	10	Keith McIvor/David Burns	C4	1	Porsche 911	00:55:30.7	00:55:30.7	00:04:34.
		Tuthill Porsche/Jardine Lloyd						
248	27	Thompson John Lloyd/Adrian Cavenagh	D4	4	Porsche 911	00:55:57.6	00:55:57.6	00:08:15.
		Tuthill Porsche/Jardine Lloyd						
249	29	Thompson Andrew Barnes/Guy Simmons	D4	5	Porsche 911	00:56:18.7	00:56:18.7	00:08:36
250	15	Simon Webster/Pete Cotton	D5	12	Ford Escort	00:50:18:7	00:52:54.4	00:05:12
230	13	Blakemans Sausages	53	12	Ford Escort	00.32.34.4	00.32.34.4	00.03.12
251	14	Simon Crook/Alister Crook	D5	11	Ford Escort	00:52:32.0	00:52:32.0	00:04:50
050	_	Passmores Classic Timber Garage	00	_	F 1 F	00 50 40 7	00 50 40 7	00 00 50
252	5	Dick Slaughter/Geoff Dearing L W Engineering Services	C3	1	Ford Escort	00:53:49.7	00:53:49.7	00:02:53.
253	24	Shawn Rayner/Declan Dear	D3	5	Ford Escort RS2000	00:54:55.3	00:54:55.3	00:07:13.
254	17	David Lloyd Roberts/Dei Jones	D3	2	Ford Escort Mk2	00:53:30.0	00:53:30.0	00:05:48.
		Canvasco						
255	23	John Worthing/John Cadwallader	D3	4	Ford Escort MKII	00:54:51.8	00:54:51.8	00:07:10.
256		Swift Caravans Peter Smith/Ross Lansthorne	D3		Opel Kadett	Rolled - SS5		
		Rescue And Medical Motorsport			'			
257		Wayne Bonser/Richard Aston	D3		Ford Escort Rs2000	Engine - SS5		
258	21	Mark Bentley/Edward Bentley	D5	15	Ford Escort Mk2	00:54:36.7	00:54:36.7	00:06:54
259		Jake Scannell/Tom Ward	D4		Mazda RX7	Fuel SS5		
260	14	Peter Egerton/Howard Pridmore	C3	5	Ford Escort	00:56:05.0	00:56:05.0	00:05:08
262		Vince Bristow/Tim Sayer	D2		Ford Escort MK2	Engine SS5		
263	16	David Kirby/Ben Friend	C2	2	Ford Escort Mk1	00:57:32.8	00:57:32.8	00:06:36
264	13	Rex Ireland/Adrian Scadding	C2	1	Ford Escort	00:56:04.6	00:56:04.6	00:05:08
265		Matthew Fowle/Jane Edgington	C2		Ford Escort Mexico	Head gasket - SS5		
266	11	Jeremy Wells/Ken Bowman	C5	6	Ford Escort Mk1	00:55:50.1	00:55:50.1	00:04:53
267	28	Polly Patti/Chris Dewsnap	D3	8	Ford Escort	00:56:09.6	00:56:09.6	00:08:27
268	26	Sparrow Hill Cars Chris Shooter/Bev LeGood	D3	7	Ford Escort	00:55:38.8	00:55:38.8	00:07:57
200	20	ODS		′	l old Escolt	00.00.00.0	00.00.00.0	00.07.07
269	30	Martin Downey/Noel Downey	D5	16	Ford Escort	00:56:55.4	00:56:55.4	00:09:13
270	9	James Young/David Young	C3	4	Ford Escort	00:54:58.9	00:54:58.9	00:04:02
274	25	BG Lanrovers, RP Joinery	Da	6	Ford Foodst	00.55.30 0	00.55.00	00.07.47
271	25	Nick Painter/Will Rogers Q Prep	D3	6	Ford Escort	00:55:28.9	00:55:28.9	00:07:47
272	6	Terry Nowlan/Ben Giles	C5	5	Ford Escort	00:54:28.5	00:54:28.5	00:03:32
	4.0	T&K Precision Ltd		_	F 15 150000	00.50.00.0	00 -0 00 -	00.07.5
273	18	lan Drummond/Yvonne Coppin	C3	7	Ford Escort RS2000	00:58:00.9	00:58:00.9	00:07:04
274	19	Richard Egger/Pat Egger	C3	8	Ford Escort	00:58:53.9	00:58:53.9	00:07:57
275	15	Peter McDowell/Ian Orford overprint packaging Itd	C4	2	Porsche 911 RS	00:57:10.7	00:57:10.7	00:06:14
277	22	Guy Anderson/Kim Baker	D2	1	Talbot Sunbeam ti	00:54:45.6	00:54:45.6	00:07:03
	-	JCL Services (Leicester) Ltd				· ·	,	
278		Chris White/Tim Sturla	D3		Ford Escort Mk2	Oil Cooler - SS6		
279		Dolco Andrew Haddon/Mark Crisp	D4		porsche 911	Puncture after SS5		
,		Pencnwc caravan Park			F5155115 511			
280	6	Tomas Davies/Eurig Davies	D5	6	Ford Escort	00:51:48.9	00:51:48.9	00:04:07
281		Richard Morgan/Tim Madeley	C3		Porsche 914	Went off - SS5		



Saturday 2nd April 2011 Final Results in Competition Number Order



		Beechwood Leisure						
282	17	Terence Cree/Richard Shores	C3	6	Bmw 2002 TII	00:57:46.3	00:57:46.	00:06:49.9
283	31	Arwel Lloyd Jones/Gary Edgington	D5	17	Ford Escort	00:57:21.4	00:57:21.	00:09:39.6
		E Nixon & Son Ltd						
284	12	Chris Nixon/Iwan Jones	C5	7	Ford Escort Mk1	00:55:57.5	00:55:57.	00:05:01.1
285		Malcolm Bayliss/Richard Morgan	C3		Ford Escort	Halfshaft SS12	2	
286	8	Mark Holmes/Tony Lindsay	C3	3	Ford Escort	00:54:50.3	00:54:50.	00:03:53.9



Saturday 2nd April 2011 Final Stage Times



No.	Driver	Class	SS3	SS5	SS6	SS7	SS11 Cancelled	SS12	SS13	Penalties
201	Dessie Nutt	B5	00:10:51.0	00:19:02.1	00:11:18.2	00:06:13.4		00:10:36.9	00:01:26.9	
202	Simon Wallis	B4	00:10:22.1	00:17:34.9	00:10:33.1	00:05:48.8	Rolled at SS1	1 flying finish		
203	Rikki Proffitt	B5	00:10:48.9	00:18:41.8	00:11:22.4	00:06:13.0		00:10:18.9	00:01:32.1	
204	Graham Waite	B4	00:10:45.0	00:17:42.7	00:10:49.0	00:05:55.6	No brakes aft	er SS11		
205	Paul Mankin	B4	00:18:00.0	00:20:30.9	Engine probler	n - SS6				
206	lan Beveridge	B4	00:11:00.7	00:18:21.5	00:11:21.8	00:06:04.2		00:10:11.0	00:01:27.6	
207	Derek Boyd	B5	00:11:10.7	00:18:31.2	00:11:33.4	00:06:13.5		00:10:48.7	00:01:33.1	
208	Edmund Peel	B5	00:11:40.8	00:19:27.9	00:11:37.5	00:06:24.7		00:10:53.4	00:01:23.5	
209	Geoff Taylor	B1	00:11:21.5	00:18:57.7	00:11:42.8	00:06:25.4		00:10:48.5	00:01:26.7	
221	Nick Elliott	D5	00:09:12.8	00:15:03.0	00:09:40.3	00:05:13.9		00:08:31.8	00:01:18.6	
222	Julian Reynolds	D5	00:09:17.1	00:15:16.0	00:09:42.7	00:05:19.5		00:08:28.8	00:01:17.8	
223	Francois Delecour	D4	00:10:19.4	00:16:59.3	00:10:21.3	00:05:30.3		00:09:04.2	00:01:16.4	00:01:00.
224	Paul Griffiths	D5	00:09:44.1	Damaged Half	Shaft SS3					
225	Will Onions	D5	00:09:39.2	00:15:38.6	00:09:58.0	00:05:25.5		00:08:41.3	00:01:17.8	
226	David Stokes	C5	00:09:56.3	00:16:18.9	00:10:15.4	00:05:28.0		00:08:57.8	00:01:16.6	
227	Rupert Lomax	C5	00:09:45.1	00:31:00.0	Went off - OTL		'			
228	Stefaan Stouf	C5	00:09:56.9	00:16:20.8	00:10:12.4	00:05:34.0		00:08:58.6	00:01:29.6	
229	Tim Pearcey	D5	00:09:53.7	00:16:07.7	00:10:10.7	00:05:29.6		00:08:44.9	00:01:25.1	
230	Phil Collins	D4	00:09:44.1	00:16:04.4	00:10:08.3	00:05:24.7		00:11:01.5	00:01:18.7	
231	Alan Walker	D5	00:09:35.2	00:16:43.2	00:10:07.3	00:05:31.2		00:08:57.9	00:01:16.0	
232	Chris Browne	C5	00:10:16.6	00:16:40.0	00:10:29.8	00:05:35.6		00:09:23.1	00:01:19.6	
233	Gareth Lloyd	D5	00:10:07.4	00:16:27.7	00:10:28.2	00:05:55.0		00:09:10.6	00:01:15.8	
234	Simon Tysoe	D5	00:10:07.9	00:16:33.3	00:10:21.9	00:05:40.0		00:09:10.5	00:01:15.8	
235	Roger Kilty	D5	00:10:07.4	00:21:30.5	00:10:41.7	00:05:45.7		00:09:22.8	00:01:19.9	
236	Guy Woodcock	D3	00:10:08.5	00:18:37.0	00:10:32.9	00:05:39.1		00:09:03.7	00:01:17.4	
237	Stuart Clarke	D3	00:09:56.0	00:16:39.8	00:10:32.2	00:05:41.4		00:09:04.8	00:01:19.1	
238	Phil Squires	D5	00:09:58.2	00:16:42.1	00:10:30.2	00:05:43.9		00:09:19.4	00:01:18.0	
239	Steve Perez	C5	00:10:16.0	00:17:23.7	00:10:44.5	00:05:39.1		00:09:24.0	00:01:19.8	
240	Richard Lane	D5	00:10:00.1	00:16:33.6	00:10:30.1	00:05:38.9		00:09:07.2	00:01:18.3	
241	Steve Magson	D4	00:09:55.8	00:16:21.6	00:10:34.4	00:05:39.8		00:09:21.2	00:01:18.0	
242	James Potter	D5	00:10:31.6	00:17:33.9	00:10:47.7	00:05:45.9		00:09:33.9	00:01:10.0	
243	Tim Jones	C3	00:10:31.0		00.10.47.7	00.00.40.0		00.00.00.0	00.01.20.0	
	Andrew Siddall		00:10:24:1		00:10:56.2	00.05.53 3		l 00:00:36 5	00:01:19.5	
245	Nick Woodman	C3 D5	00:10:50:0	· · · · · · · · · · · · · · · · · · ·	00.10.30.2	00.03.33.3		00.09.50.5	00.01.19.5	
246	James Slaughter	D5	00:09:37:11	00:17:31.9	00:10:47.1	00:05:57.6		00:09:21.8	00:01:17.7	
247	Keith McIvor	C4	00:10:58.4	00:17:51.9	00:10:47:1			00:09:21.0	00:01:17.7	
248	John Lloyd	D4	00:10:36.4	00:17:56.1	00:11:29.0	00:05:53.2 00:05:58.6		00:09:38.9	00:01:20:1	
	•					00:05:56.0		1		
249	Andrew Barnes	D4	00:10:54.1	00:18:35.3	00:11:01.1			00:09:35.2	00:01:25.3	
250	Simon Webster	D5	00:10:15.4	00:17:07.8	00:10:45.4	00:05:37.3		00:09:08.5	00:01:21.4	
251	Simon Crook	D5	00:10:06.4	00:16:56.3	00:10:37.0	00:05:40.5		00:09:11.8	00:01:20.1	
252	Dick Slaughter	C3	00:10:22.4	00:17:17.5	00:10:53.6	00:05:50.9		00:09:25.3	00:01:24.9	
253	Shawn Rayner	D3	00:11:49.6	00:17:26.5	00:10:44.3	00:05:45.8		00:09:09.1	00:01:20.4	
254 255	David Lloyd Roberts	D3	00:10:21.2	00:17:19.6	00:10:40.9	00:05:50.4		00:09:17.9	00:01:19.6	
	John Worthing	D3	00:10:33.9	00:17:44.5	00:11:06.2	00:05:54.8		00:09:32.4	00:01:26.4	



Saturday 2nd April 2011 Final Stage Times



256	Peter Smith	D3	00:10:28.6 Rolled - SS5
257	Wayne Bonser	D3	00:10:41.1 Engine - SS5
258	Mark Bentley	D5	00:10:28.4 00:17:41.7 00:10:50.3 00:05:52.5 00:09:43.8 00:01:16.8
259	Jake Scannell	D4	00:11:20.3 Engine SS5
260	Peter Egerton	C3	00:10:54.0 00:18:12.4 00:11:14.0 00:06:06.5 00:09:38.1 00:01:24.4
262	Vince Bristow	D2	00:10:13.1 Engine SS5
263	David Kirby	C2	00:11:21.1 00:18:15.5 00:11:34.6 00:06:13.3 00:10:08.3 00:01:22.1
264	Rex Ireland	C2	00:10:56.7 00:17:52.7 00:11:21.4 00:06:05.5 00:09:48.3 00:01:24.7
265	Matthew Fowle	C2	00:10:58.9 Head gasket - SS5
266	Jeremy Wells	C5	00:10:55.9 00:17:56.0 00:11:18.0 00:05:54.5 00:09:45.7 00:01:18.0
267	Polly Patti	D3	00:10:44.1 00:17:40.3 00:11:08.9 00:06:05.8 00:10:30.5 00:01:21.9
268	Chris Shooter	D3	00:10:59.4 00:18:15.1 00:10:55.3 00:05:50.6 00:09:38.4 00:01:23.6
269	Martin Downey	D5	00:11:17.5 00:18:23.6 00:11:33.3 00:06:03.8 00:09:37.2 00:01:23.4
270	James Young	C3	00:10:38.1 00:17:56.0 00:10:59.9 00:05:54.5 00:09:30.4 00:01:22.8
271	Nick Painter	D3	00:11:06.2 00:18:05.5 00:10:35.1 00:05:59.6 00:09:42.5 00:01:20.5
272	Terry Nowlan	C5	00:10:46.7 00:18:02.8 00:10:06.0 00:05:56.9 00:09:36.1 00:01:21.9
273	Ian Drummond	C3	00:11:10.5 00:18:50.6 00:11:37.1 00:06:10.1 00:10:12.6 00:01:25.2
274	Richard Egger	C3	00:11:31.9 00:19:21.9 00:11:33.5 00:06:18.1 00:10:08.5 00:01:23.9
275	Peter McDowell	C4	00:10:11.2 00:18:57.0 00:11:35.8 00:06:11.1 00:10:15.6 00:01:24.1
277	Guy Anderson	D2	00:10:30.0 00:17:42.4 00:11:03.6 00:05:54.6 00:09:35.0 00:01:25.3
278	Chris White	D3	00:10:43.9 00:17:56.0 Oil Cooler - SS6
279	Andrew Haddon	D4	00:10:10.8 00:31:00.0 Puncture after SS5
280	Tomas Davies	D5	00:10:02.0 00:16:39.6 00:10:32.7 00:05:36.1 00:08:58.5 00:02:00.0
281	Richard Morgan	C3	00:10:56.1 Went off - SS5
282	Terence Cree	C3	00:10:54.3 00:17:56.0 00:12:04.0 00:06:27.9 00:10:24.1 00:01:30.9
283	Arwel Lloyd Jones	D5	00:11:15.1 00:18:26.3 00:11:27.5 00:06:05.7 00:10:06.8 00:01:25.6
284	Chris Nixon	C5	00:11:04.0 00:18:01.4 00:11:14.2 00:05:55.8 00:09:42.1 00:01:19.7
285	Malcolm Bayliss	C3	00:11:10.7 00:19:04.9 00:11:43.3 00:06:22.2 Halfshaft SS12
286	Mark Holmes	C3	00:10:26.8 00:17:58.7 00:11:06.3 00:05:52.2 00:09:26.3 00:01:21.0



Saturday 2nd April 2011 Final Retirements and Exclusions



No.	Driver/Co-Driver	Vehicle	Class	Reason
202	Simon Wallis/Graham Wride	Ford Lotus Cortina	B4	Rolled at SS11 flying finish
204	Graham Waite/Gill Cotton	Volvo Amazon	B4	No brakes after SS11
205	Paul Mankin/Peter Scott	Ford Lotus Cortina	B4	Engine problem - SS6
224	Paul Griffiths/Paul Williams	Ford Escort RS1800	D5	Damaged Half Shaft SS3
227	Rupert Lomax/David Alcock	ford escort	C5	Went off - OTL
243	Tim Jones/Don James	Ford Escort Mk1	C3	Engine SS5
245	Nick Woodman/Simon Mills	Ford Escort Mk2	D5	Fuel SS5
256	Peter Smith/Ross Lansthorne	Opel Kadett	D3	Rolled - SS5
257	Wayne Bonser/Richard Aston	Ford Escort Rs2000	D3	Engine - SS5
259	Jake Scannell/Tom Ward	Mazda RX7	D4	Fuel SS5
262	Vince Bristow/Tim Sayer	Ford Escort MK2	D2	Engine SS5
265	Matthew Fowle/Jane Edgington	Ford Escort Mexico	C2	Head gasket - SS5
278	Chris White/Tim Sturla	Ford Escort Mk2	D3	Oil Cooler - SS6
279	Andrew Haddon/Mark Crisp	porsche 911	D4	Puncture after SS5
281	Richard Morgan/Tim Madeley	Porsche 914	C3	Went off - SS5
285	Malcolm Bayliss/Richard Morgan	Ford Escort	C3	Halfshaft SS12



Saturday 2nd April 2011 Final Penalties



о.	Crew	Class	Control	Reason	Penalty	Total
205 F	Paul Mankin/Peter Scott	B4	ATC5	Early at ATC5	00:09:00.0	00:09:00
223 F	Francois Delecour/James Bocognano	D4	ATC7	Early at ATC7	00:01:00.0	00:01:00



Saturday 2nd April 2011 Final Award Winners



Pos.	No.	Co-driver	Class	Vehicle	Total Time	Diff. Leader	Overall Pos
Overall A	Awards	•					
1	139	Shaun Gardener/Ben Innes	B13	Mitsubishi Lancer Evo 5.9	00:48:49.6		1
Class	B8						
1	135	James Watkins/Siobhan Pugh	B8	Nissan Micra	01:10:20.5		30
Class	B10						
1	124	Robert Wheeler/Chris Wheeler	B10	VW Golf	00:55:58.3		17
Class	B11						
1	121	Boyd Kershaw/Bryan Hull	B11	Ford Escort	00:54:05.8		13
Class	B12						
1	133	Jochen Walther/Phil Clarke	B12	Volvo 940	00:56:21.4		19
Class	B13						
1	104	David Howells/Julian Wilkinson	B13	Subaru Impreza	00:48:52.2		2
Class	s N3						
1	138	David Poyser/John Orme	N3	Honda Civic	00:55:55.5		16
Class	s N4						
1	103	Alex Allingham/Mark Glennerster	N4	Subaru Impreza	00:49:19.9		3
Class	6 H2						
1	126	Dave Lewis/Steve Southall	H2	Ford Escort	00:57:24.7		21



Saturday 2nd April 2011 Final Penalties



Pos.	No.	Driver/Co-Driver	Car	Class	Class Posn.	Stage Times	Penalties	Total Time	Diff. Leader
1	139	Shaun Gardener/Ben Innes	Mitsubishi Lancer Evo 5.9	B13	1	00:48:49.6		00:48:49.6	
2	104	David Howells/Julian Wilkinson	Subaru Impreza	B13	2	00:48:52.2		00:48:52.2	00:00:02.6
3	103	Alex Allingham/Mark Glennerster	Subaru Impreza	N4	1	00:49:19.9		00:49:19.9	00:00:30.3
4	105	Tom Naughton/Horace Saville	Mitsubishi Evo 9	N4	2	00:49:20.1		00:49:20.1	00:00:30.5
5	106	Patrick Naylor/lan Lawrence	Mitsubishi Evo 9	N4	3	00:49:24.6		00:49:24.6	00:00:35.0
6	115	Barry Jones/Chris Williams	Subaru Impreza WRX	N4	4	00:50:33.5		00:50:33.5	00:01:43.9
7	107	Paul Davy/Roger Allan	Subaru Impreza	N4	5	00:51:05.3		00:51:05.3	00:02:15.7
8	134	Matthew Robinson/Nigel Hutchinson	Subaru Impreza	B13	3	00:51:16.6		00:51:16.6	00:02:27.0
9	114	Richard Ceen/Sarah Ceen	Ford Focus	B13	4	00:51:26.0		00:51:26.0	00:02:36.4
10	117	Nigel Seabold/Tim Barton	Subaru Impreza N2010	N4	6	00:51:50.6		00:51:50.6	00:03:01.0
11	109	Paul Walker/Chris Ridge	Subaru Impreza	B13	5	00:51:53.7		00:51:53.7	00:03:04.1
12	108	Neville Jones/Chris Davies	Subaru Impreza	B13	6	00:51:57.0		00:51:57.0	00:03:07.4
13	121	Boyd Kershaw/Bryan Hull	Ford Escort	B11	1	00:54:05.8		00:54:05.8	00:05:16.2
14	118	Kevin Rowledge/Paul Morris	Ford Focus Wrc	B13	7	00:54:13.7		00:54:13.7	00:05:24.1
15	119	Spencer Wilkinson/Jamie Edwards	Subaru Impreza N10	N4	7	00:55:21.7		00:55:21.7	00:06:32.1
16	138	David Poyser/John Orme	Honda Civic	N3	1	00:55:55.5		00:55:55.5	00:07:05.9
17	124	Robert Wheeler/Chris Wheeler	VW Golf	B10	1	00:55:58.3		00:55:58.3	00:07:08.7
18	120	John Pritchard/Yan Griffiths	Ford Fiesta ST	N3	2	00:56:21.2		00:56:21.2	00:07:31.6
19	133	Jochen Walther/Phil Clarke	Volvo 940	B12	1	00:56:21.4		00:56:21.4	00:07:31.8
20	123	Geoff Cottrill/Nathan Crewe	MG Metro 6R4	B13	8	00:57:22.2		00:57:22.2	00:08:32.6
21	126	Dave Lewis/Steve Southall	Ford Escort	H2	1	00:57:24.7		00:57:24.7	00:08:35.1
22	136	Cyril Crook/lan Jones	Vauxhall Astra	B12	2	00:57:48.1		00:57:48.1	00:08:58.5
23	128	Tris Pearce/Dave Cox	Subaru Impreza Type R	B13	9	00:58:22.2		00:58:22.2	00:09:32.6
24	130	Kevin Nunns/Gary Moult	BMW 318IS	B11	2	00:59:48.3		00:59:48.3	00:10:58.7
25	122	Phil Hindley/Graham Raeburn	MG ZR	N3	3	01:01:23.6		01:01:23.6	00:12:34.0
26	131	Christian South/Michael Gilbey	Ford Fiesta	N3	4	01:03:16.9		01:03:16.9	00:14:27.3
27	129	lan Evans/Elliott Graham	Citroen C2 R2	B10	2	01:04:16.5		01:04:16.5	00:15:26.9
28	127	Damian Thomas/Anthony Litchfield	Peugeot 205	B10	3	01:04:22.1		01:04:22.1	00:15:32.5
29	132	saleh Hijazi/Laith Al Hindawi	MG ZR	N3	5	01:05:16.2		01:05:16.2	00:16:26.6
30	135	James Watkins/Siobhan Pugh	Nissan Micra	B8	1_	01:07:20.5	00:03:00.0	01:10:20.5	00:21:30.9



Saturday 2nd April 2011 Final Retirements and Exclusions



No.	Pos	Entrant/Sponsor	Class	Class	Vehicle	Stage	Penalties	Total	Diff.
		Driver/Co-Driver		Posn.		Times		Time	Leader
101		Intrinsys Roger Duckworth/Mark Broomfield	B13		Subaru Impreza WRC	Turbo - SS3			
102		Ag Tyres Buttonbow.Com Nigel Griffiths/Jon Scott	B13		Subaru Impreza	Retired			
103	3	Richard Allingham Cars / Khumo Tyres Alex Allingham/Mark Glennerster TEG	N4	1	Subaru Impreza	00:49:19.9		00:49:19.9	00:00:30.3
104	2	SportDavid Howells/Julian Wilkinson Scan Computers/Aone	B13	2	Subaru Impreza	00:48:52.2		00:48:52.2	00:00:02.6
105	4	Distribution/Fsp Tom Naughton/Horace Saville	N4	2	Mitsubishi Evo 9	00:49:20.1		00:49:20.1	00:00:30.5
106	5	Mercian Cutting Tools Patrick Naylor/lan Lawrence	N4	3	Mitsubishi Evo 9	00:49:24.6		00:49:24.6	00:00:35.0
107	7	Our own pockets Paul Davy/Roger Allan	N4	5	Subaru Impreza	00:51:05.3		00:51:05.3	00:02:15.7
108	12	Vulcaon Fasteners/ GJM Neville Jones/Chris Davies Geoff Jones Motorsport	B13	6	Subaru Impreza	00:51:57.0		00:51:57.0	00:03:07.4
109	11	Paul Walker/Chris Ridge 2300 Club John Easson Award/Klarius	B13	5	Subaru Impreza	00:51:53.7		00:51:53.7	00:03:04.1
110		Sara Williams/Patrick Walsh	N4		Subaru Impreza	O.T.L.			
111		Dylan Davies/Llion Williams	N4		Subaru Impreza	Gearbox - SS	3		
113		Atech Seats Mad Mick Jones/Dale Furniss	B11		Ford Escort Mrk 2	Stopped SS0			
114	9	Richard Ceen/Sarah Ceen	B13	4	Ford Focus	00:51:26.0		00:51:26.0	00:02:36.4
115	6	Barry Jones/Chris Williams	N4	4	Subaru Impreza WRX	00:50:33.5		00:50:33.5	00:01:43.9
116		Tony MacWhirter/Steve Green Grayston / Avanti Maplights / GJM Motorsport	B13		Mitsubishi Evo 7	Hit tree - SS3			
117	10	Nigel Seabold/Tim Barton Rescue Rod	N4	6	Subaru Impreza N2010	00:51:50.6		00:51:50.6	00:03:01.0
118	14	Kevin Rowledge/Paul Morris One Shot Racing	B13	7	Ford Focus Wrc	00:54:13.7		00:54:13.7	00:05:24.
119	15	Spencer Wilkinson/Jamie Edwards KC Autos and Copart	N4	7	Subaru Impreza N10	00:55:21.7		00:55:21.7	00:06:32.
120	18	John Pritchard/Yan Griffiths The Flying Kiwi	N3	2	Ford Fiesta ST	00:56:21.2		00:56:21.2	00:07:31.6
121	13	Boyd Kershaw/Bryan Hull	B11	1	Ford Escort	00:54:05.8		00:54:05.8	00:05:16.2
122	25	Phil Hindley/Graham Raeburn Morris Lubricants/ Cottrill Transport	N3	3	MG ZR	01:01:23.6		01:01:23.6	00:12:34.0
123	20	Geoff Cottrill/Nathan Crewe	B13	8	MG Metro 6R4	00:57:22.2		00:57:22.2	00:08:32.0
124 126	17 21	Robert Wheeler/Chris Wheeler Dave Lewis/Steve Southall	B10 H2	1 1	VW Golf Ford Escort	00:55:58.3		00:55:58.3 00:57:24.7	00:07:08.7 00:08:35.7
127	28	Thomas Web Design Damian Thomas/Anthony Litchfield Wildlifeshop.co.uk, Tellyfoto.com, JRS	B10	3	Peugeot 205	01:04:22.1		01:04:22.1	00:15:32.
128	23	Motorsport Tris Pearce/Dave Cox	B13	9	Subaru Impreza Type R	00:58:22.2		00:58:22.2	00:09:32.6
129	27	Ian Evans/Elliott Graham	B10	2	Citroen C2 R2	01:04:16.5		01:04:16.5	00:15:26.9
130	24	Kevin Nunns/Gary Moult	B11	2	BMW 318IS	00:59:48.3		00:59:48.3	00:10:58.7
131	26	Christian South/Michael Gilbey The Pallet Companysaleh	N3	4	Ford Fiesta	01:03:16.9		01:03:16.9	00:14:27.3
132	29	Hijazi/Laith Al Hindawi ADAC Ostwestfalen-Lippe e.V	N3	5	MG ZR	01:05:16.2		01:05:16.2	00:16:26.6
133	19	.Jochen Walther/Phil Clarke	B12	1	Volvo 940	00:56:21.4		00:56:21.4	00:07:31.8
134	8	Matthew Robinson/Nigel Hutchinson	B13	3	Subaru Impreza	00:51:16.6		00:51:16.6	00:02:27.0



Saturday 2nd April 2011 Final Penalties



135	30	Rally Marketing, GJM, Makefast James Watkins/Siobhan Pugh	B8	1	Nissan Micra	01:07:20.5	00:03:00.0	01:10:20.5	00:21:30.9
136	22	Cyril Crook/lan Jones	B12	2	Vauxhall Astra	00:57:48.1		00:57:48.1	00:08:58.5
137		Keith Wilde/Andrew Sankey Surport British Farms Buy British Food.	N4		Subaru Impreza	Blown Turbo -	SS2		
138	16	David Poyser/John Orme	N3	1	Honda Civic	00:55:55.5		00:55:55.5	00:07:05.9
139	1	TNT Tyres (Ludlow) Ltd Shaun Gardener/Ben Innes	B13	1	Mitsubishi Lancer Evo 5.9	00:48:49.6		00:48:49.6	



Saturday 2nd April 2011 Final Retirements and Exclusions



No.	Driver	Class	SS0	SS2	SS3	SS4	SS5	SS6	Penalties
101	Roger Duckworth	B13	00:01:12.0	00:08:21.5	Turbo - SS3				
102	Nigel Griffiths	B13	00:01:12.5	00:08:28.1	00:09:14.3	00:14:57.5	Retired		
103	Alex Allingham	N4	00:01:12.5	00:08:31.1	00:09:19.8	00:15:24.5	00:09:35.6	00:05:12.0	
104	David Howells	B13	00:01:12.8	00:08:30.7	00:09:16.7	00:15:05.7	00:09:40.5	00:05:06.1	
105	Tom Naughton	N4	00:01:12.8	00:08:39.6	00:09:22.7	00:15:12.7	00:09:41.3	00:05:09.2	
106	Patrick Naylor	N4	00:01:14.6	00:08:39.7	00:09:23.2	00:15:14.1	00:09:40.4	00:05:14.7	
107	Paul Davy	N4	00:01:14.8	00:08:38.6	00:10:19.0	00:15:35.6	00:09:57.3	00:05:19.7	
108	Neville Jones	B13	00:01:15.1	00:08:50.2	00:09:46.0	00:16:21.3	00:10:12.6	00:05:28.5	
109	Paul Walker	B13	00:01:16.1	00:09:11.0	00:10:08.6	00:15:53.7	00:10:03.9	00:05:21.7	
110	Sara Williams	N4	00:01:16.3	00:09:10.2	00:09:56.1	00:16:22.5	00:10:17.5	00:05:26.1	
111	Dylan Davies	N4	00:01:16.4	00:08:39.1	00:12:54.0	Gearbox - SS	3		
113	Mad Mick Jones	B11	00:01:16.9	Stopped SS0					
114	Richard Ceen	B13	00:01:18.1	00:09:17.8	00:09:47.7	00:15:50.1	00:09:56.0	00:05:16.3	
115	Barry Jones	N4	00:01:18.3	00:08:38.8	00:09:39.7	00:15:46.0	00:09:54.2	00:05:18.5	
116	Tony MacWhirter	B13	00:01:18.4	00:09:02.3	Hit tree - SS3				
117	Nigel Seabold	N4	00:01:18.6	00:09:00.5	00:09:54.6	00:16:02.5	00:10:07.5	00:05:26.1	
118	Kevin Rowledge	B13	00:01:18.9	00:10:30.3	00:10:10.8	00:16:17.0	00:10:24.4	00:05:32.6	
119	Spencer Wilkinson	N4	00:01:19.4	00:09:44.7	00:10:11.1	00:17:07.8	00:11:05.4	00:05:49.4	
120	John Pritchard	N3	00:01:22.8	00:10:04.5	00:10:44.9	00:17:22.1	00:10:56.5	00:05:46.9	
121	Boyd Kershaw	B11	00:01:23.3	00:09:12.0	00:10:10.6	00:16:57.6	00:10:42.2	00:05:40.6	
122	Phil Hindley	N3	00:01:23.8	00:11:48.4	00:11:37.6	00:18:38.3	00:11:29.9	00:06:05.0	
123	Geoff Cottrill	B13	00:01:24.1	00:10:12.6	00:10:51.9	00:18:02.5	00:10:55.3	00:05:53.5	
124	Robert Wheeler	B10	00:01:24.4	00:09:42.1	00:10:27.2	00:17:27.3	00:11:02.0	00:05:55.9	
126	Dave Lewis	H2	00:01:26.3	00:10:13.5	00:10:52.8	00:18:03.0	00:10:57.5	00:05:53.5	
127	Damian Thomas	B10	00:01:26.4	00:10:14.3	00:18:00.0	00:17:28.9	00:11:12.9	00:05:57.6	
128	Tris Pearce	B13	00:01:28.1	00:09:58.8	00:11:11.9	00:18:09.5	00:11:20.9	00:06:13.0	
129	lan Evans	B10	00:01:28.4	00:11:48.2	00:11:59.5	00:20:05.3	00:12:07.9	00:06:35.4	
130	Kevin Nunns	B11	00:01:28.6	00:10:32.2	00:11:16.6	00:18:39.9	00:11:39.9	00:06:07.7	
131	Christian South	N3	00:01:29.9	00:11:00.7	00:11:53.3	00:19:59.9	00:12:09.3	00:06:33.2	
132	saleh Hijazi	N3	00:01:32.0	00:11:29.2	00:12:28.6	00:20:35.7	00:12:24.1	00:06:37.8	
133	Jochen Walther	B12	00:01:34.5	00:09:53.0	00:10:33.9	00:17:24.4	00:11:05.3	00:05:54.9	
134	Matthew Robinson	B13	00:01:40.2	00:09:00.1	00:09:36.1	00:15:59.6	00:10:04.7	00:05:20.0	
135	James Watkins	В8	00:01:40.5	00:11:51.7	00:12:38.2	00:21:08.3	00:12:59.1	00:07:08.7	00:03:00.0
136	Cyril Crook	B12	00:01:40.8	00:10:09.8	·	00:17:33.8	00:11:20.7	00:06:14.8	
137	Keith Wilde	N4	00:01:44.4	Blown Turbo -	SS2				
138	David Poyser	N3	00:02:00.0	00:09:43.3	00:10:34.8	00:17:24.3	00:10:58.3	00:05:50.7	
139	Shaun Gardener	B13	00:02:00.0	00:08:33.1	00:09:15.7	00:15:06.4	00:09:34.2	00:05:07.4	



Saturday 2nd April 2011 Final Penalties



lo.	Crew	Class	Control	Reason	Penalty	Total
35	James Watkins/Siobhan Pugh	B8	ATC3	Early at ATC3	00:01:00.0	00:01:00.0
			TC3	Early at TC3	00:02:00.0	00:03:00.
		,	•		•	



Saturday 2nd April 2011 Final Retirements and Exclusions



No.	Driver/Co-Driver	Vehicle	Class	Reason
101	Roger Duckworth/Mark Broomfield	Subaru Impreza WRC	B13	Turbo - SS3
102	Nigel Griffiths/Jon Scott	Subaru Impreza	B13	Retired
110	Sara Williams/Patrick Walsh	Subaru Impreza	N4	O.T.L.
111	Dylan Davies/Llion Williams	Subaru Impreza	N4	Gearbox - SS3
113	Mad Mick Jones/Dale Furniss	Ford Escort Mrk 2	B11	Stopped SS0
116	Tony MacWhirter/Steve Green	Mitsubishi Evo 7	B13	Hit tree - SS3
137	Keith Wilde/Andrew Sankey	Subaru Impreza	N4	Blown Turbo - SS2



Bulldog Challenge Rally Saturday 2nd April 2011

Final Award Winners



Overall Pos	Diff. Leader	Total Time	Vehicle	Class	Co-driver	No.	Pos.
				-	Ove Awa		
1		00:52:11.4	MG ZR	RC2	Matt Edwards/Sam Collis	61	1
						RC1	Class
11		00:59:27.5	Nissan Micra	RC1	John Hardman/Andy Marchbank	86	1
						RC2	Class
13	00:10:47.8	01:02:59.2	Vauxall Corsa	RC2	Kevin Vondy/Nicholas Kaighan	79	1
					}	RC3	Class
12		01:00:05.8	Peugeot 106 Cup Car	RC3	Mark Turner/Sasha Heriot	77	1
				_		RC4	Class
2		00:54:14.0	Ford Fiesta	RC4	Phil Scholes/Bradley Johnson	64	1
						RC5	Class
4		00:55:25.7	Ford Fiesta R2	RC5	Andrew Wheatley/James Aldridge	65	1
]		00:54:14.0	Ford Fiesta	RC4	Mark Turner/Sasha Heriot Phil Scholes/Bradley Johnson	77 RC4 64	1 Class



Bulldog Challenge Rally Saturday 2nd April 2011

Final Results



O/A	No.	Driver/Co-Driver	Class	Class Posn	Vehicle	Stage Times	Penalties	Total Time	Diff Leader
1	61	Matt Edwards/Sam Collis	RC2	1	MG ZR	00:52:11.4		00:52:11.4	
2	64	Phil Scholes/Bradley Johnson	RC4	1	Ford Fiesta	00:54:14.0		00:54:14.0	00:02:02.6
3	62	Damien Smith/Ella Flynn	RC4	2	Ford Fiesta	00:54:19.6		00:54:19.6	00:02:08.2
4	65	Andrew Wheatley/James Aldridge	RC5	1	Ford Fiesta R2	00:55:25.7		00:55:25.7	00:03:14.3
5	69	Jack Rowe/Alex Lee	RC5	2	Ford Fiesta R2	00:55:41.0		00:55:41.0	00:03:29.6
6	74	Simon Moore/Emma Morrison	RC4	3	Renault Clio	00:56:01.8		00:56:01.8	00:03:50.4
7	73	Conor Flynn/Lee Carter	RC4	4	Pegeuot 306	00:56:55.3		00:56:55.3	00:04:43.9
8	70	Jamie Brown/Craig Burgess	RC4	5	Ford Fiesta ST	00:57:41.5		00:57:41.5	00:05:30.1
9	71	Tony Simpson/Stefan Arndt	RC4	6	Ford Fiesta ST	00:57:46.8		00:57:46.8	00:05:35.4
10	75	Richard Parry-Jones/Sara Price	RC4	7	Ford Fiesta ST	00:57:52.3		00:57:52.3	00:05:40.9
11	86	John Hardman/Andy Marchbank	RC1	1	Nissan Micra	00:59:27.5		00:59:27.5	00:07:16.1
12	77	Mark Turner/Sasha Heriot	RC3	1	Peugeot 106 Cup Car	01:00:05.8		01:00:05.8	00:07:54.4
13	79	Kevin Vondy/Nicholas Kaighan	RC2	2	Vauxall Corsa	01:02:59.2		01:02:59.2	00:10:47.8
14	72	Brian McGuinness/lan Harden	RC2	3	Vauxhall Corsa	01:03:18.1		01:03:18.1	00:11:06.7
15	68	David Harrison/Simon Taylor	RC4	8	Ford Fiesta	01:04:43.7		01:04:43.7	00:12:32.3
16	81	Becky Kirvan/Karen Watts	RC5	3	Ford Fiesta	01:06:04.1		01:06:04.1	00:13:52.7



Bulldog Challenge Rally Saturday 2nd April 2011 Final Results by Competition Number



No.	Pos	Entrant/Sponsor Driver/Co-Driver	Class	Class Posn	Vehicle	Stage Times	Penalties	Total Time	Diff. Leader
		The Swift Group, Millers Oils, Holton							
61	1	Homes, SJR Matt Edwards/Sam Collis	RC2	1	MG ZR	00:52:11.4		00:52:11.4	
01	'	Sykespeed Skipton Ford	ROZ		INO ZIX	00.02.11.4		00.02.11.4	
62	3	Damien Smith/Ella Flynn	RC4	2	Ford Fiesta	00:54:19.6		00:54:19.6	00:02:08.2
63		Russ Thompson/Andy Murphy	RC4		Renault Clio	Rolled - SS3			
		Fx Motorsport	504			00.54.44.0		00.54.44.0	00 00 00 0
64	l .	Phil Scholes/Bradley Johnson	RC4	1	Ford Fiesta	00:54:14.0		00:54:14.0	00:02:02.6
65	4	Andrew Wheatley/James Aldridge	RC5	1	Ford Fiesta R2	00:55:25.7		00:55:25.7	00:03:14.3
66		Buzz Sweets Alex Parpottas/John Connor	RC4		Ford Fiesta	Stopped - SS5			
00		Hardie Engineering / ProTune	1104		l ord r lootd	οιομμεά - 303			
		Remapping							
67		Mark McCulloch/Craig Wallace	RC4		Ford Fiesta ST	Ball joint - SS6	ı		
		Brian Harrison Joinery & Boroughbridge Marina							
68	15	David Harrison/Simon Taylor	RC4	8	Ford Fiesta	01:04:43.7		01:04:43.7	00:12:32.3
		R S Motorhomes							
69	5	Jack Rowe/Alex Lee	RC5	2	Ford Fiesta R2	00:55:41.0		00:55:41.0	00:03:29.6
70	8	Jamie Brown/Craig Burgess	RC4	5	Ford Fiesta ST	00:57:41.5		00:57:41.5	00:05:30.1
71	9	Tony Simpson/Stefan Arndt	RC4	6	Ford Fiesta ST	00:57:46.8		00:57:46.8	00:05:35.4
72	14	Brian McGuinness/Ian Harden	RC2	3	Vauxhall Corsa	01:03:18.1		01:03:18.1	00:11:06.7
73	7	Conor Flynn/Lee Carter	RC4	4	Pegeuot 306	00:56:55.3		00:56:55.3	00:04:43.9
74	6	Simon Moore/Emma Morrison	RC4	3	Renault Clio	00:56:01.8		00:56:01.8	00:03:50.4
75	10	Richard Parry-Jones/Sara Price	RC4	7	Ford Fiesta ST	00:57:52.3		00:57:52.3	00:05:40.9
		Schoneville Saab / De-Luxe Lingerie							
76		Graeme Schoneville/Michael Hendry	RC3		Honda Civic	Stopped - SS5	j I		
77	12	 Mark Turner/Sasha Heriot	RC3	1	Peugeot 106 Cup Car	01:00:05.8		01:00:05.8	00:07:54.4
78		Colin Hope/Nick Patrick	RC2		Proton Satria	Retired			
79	13	Kevin Vondy/Nicholas Kaighan	RC2	2	Vauxall Corsa	01:02:59.2		01:02:59.2	00:10:47.8
. •		Royal AeroRuary		-	Taaxan Coroa	002.00.2	!	002.00.2	0011011110
80		MacLeod/Neil Thomson	RC4		Ford Fiesta ST	Retired	i		
81	16	Becky Kirvan/Karen Watts	RC5	3	Ford Fiesta	01:06:04.1		01:06:04.1	00:13:52.7
		Glenroyd Estates / PM94	D 00		75	Stannad SSE			
82		Gary Wright/Glyn Thomas	RC2		MG ZR	Stopped - SS5			
83		Garry Pearson/Laura Marshall	RC1		Nissan Micra	Drive shaft SS3			
84		Matthew Jackson/Joe Cruttenden	RC1		Nissan Micra	Fuel pump - S			
85		James Smith/Jonathan Jackson	RC1		Nissan Micra	Car Overheati	ng	1	
86	11	John Hardman/Andy Marchbank	RC1	1	Nissan Micra	00:59:27.5		00:59:27.5	00:07:16.1



Bulldog Challenge Rally Saturday 2nd April 2011 Final Stage Times



No.	Driver	Class	SS2	SS3	SS4	SS5	SS6	SS7	Penalties
61	Matt Edwards	RC2	00:08:44.0	00:09:41.2	00:01:21.1	00:16:13.3	00:10:33.1	00:05:38.7	
62	Damien Smith	RC4	00:09:23.4	00:10:09.2	00:01:19.6	00:17:04.3	00:10:39.3	00:05:43.8	
63	Russ Thompson	RC4	00:08:50.7						
64	Phil Scholes	RC4	00:09:12.5	00:10:08.1	00:01:29.9	00:16:59.4	00:10:42.1	00:05:42.0	
65	Andrew Wheatley	RC5	00:09:25.8	00:10:12.9	00:01:21.3	00:17:40.6	00:10:55.7	00:05:49.4	
66	Alex Parpottas	RC4	00:09:28.2	00:10:19.5	00:01:22.2				
67	Mark McCulloch	RC4	00:09:30.2	00:10:18.0	00:01:21.6	00:17:34.8			
68	David Harrison	RC4	00:10:11.7	00:11:36.5	00:01:30.7	00:20:44.4	00:13:01.6	00:07:38.8	
69	Jack Rowe	RC5	00:09:33.3	00:10:28.1	00:01:21.8	00:17:41.8	00:10:50.7	00:05:45.3	
70	Jamie Brown	RC4	00:09:53.1	00:10:54.0	00:01:24.3	00:18:16.3	00:11:11.1	00:06:02.7	
71	Tony Simpson	RC4	00:09:59.1	00:10:41.1	00:01:24.7	00:18:12.9	00:11:18.0	00:06:11.0	
72	Brian McGuinness	RC2	00:09:17.2	00:11:30.1	00:01:21.1	00:24:20.1	00:11:00.1	00:05:49.5	
73	Conor Flynn	RC4	00:09:56.9	00:10:30.8	00:01:19.3	00:17:48.0	00:11:17.4	00:06:02.9	
74	Simon Moore	RC4	00:09:07.0	00:09:59.4	00:01:19.5	00:17:32.8	00:11:55.1	00:06:08.0	
75	Richard Parry-Jones	RC4	00:09:58.9	00:10:57.0	00:01:27.6	00:18:23.0	00:11:07.2	00:05:58.6	
76	Graeme Schoneville	RC3	00:09:21.7	00:10:42.1	00:01:21.6				
77	Mark Turner	RC3	00:10:40.0	00:11:07.0	00:01:23.4	00:19:09.1	00:11:37.0	00:06:09.3	
78	Colin Hope	RC2	00:09:42.1	00:11:21.1	00:02:00.0				
79	Kevin Vondy	RC2	00:11:13.8	00:11:50.8	00:01:27.6	00:20:03.4	00:11:58.1	00:06:25.5	
80	Ruary MacLeod	RC4	00:09:22.4	00:10:14.8	00:01:24.8				
81	Becky Kirvan	RC5	00:11:59.4	00:12:30.6	00:01:31.4	00:20:54.0	00:12:25.1	00:06:43.6	
82	Gary Wright	RC2	00:11:10.1	00:11:44.9	00:01:28.2				
83	Garry Pearson	RC1	00:09:48.8						
84	Matthew Jackson	RC1	00:11:54.3						
85	James Smith	RC1	00:11:14.5	00:11:53.9	00:01:37.2	00:26:59.6			
86	John Hardman	RC1	00:10:14.2	00:10:57.9	00:01:23.6	00:18:57.7	00:11:38.9	00:06:15.2	



Bulldog Challenge Rally Saturday 2nd April 2011 Final Retirements and Exclusions



No.	Driver/Co-Driver	Class	Vehicle	Reason
63	Russ Thompson/Andy Murphy	RC4	Renault Clio	Rolled - SS3
66	Alex Parpottas/John Connor	RC4	Ford Fiesta	Stopped - SS5
67	Mark McCulloch/Craig Wallace	RC4	Ford Fiesta ST	Ball joint - SS6
76	Graeme Schoneville/Michael Hendry	RC3	Honda Civic	Stopped - SS5
78	Colin Hope/Nick Patrick	RC2	Proton Satria	Retired
80	Ruary MacLeod/Neil Thomson	RC4	Ford Fiesta ST	Retired
82	Gary Wright/Glyn Thomas	RC2	MG ZR	Stopped - SS5
83	Garry Pearson/Laura Marshall	RC1	Nissan Micra	Drive shaft SS3
84	Matthew Jackson/Joe Cruttenden	RC1	Nissan Micra	Fuel pump - SS3
85	James Smith/Jonathan Jackson	RC1	Nissan Micra	Car Overheating